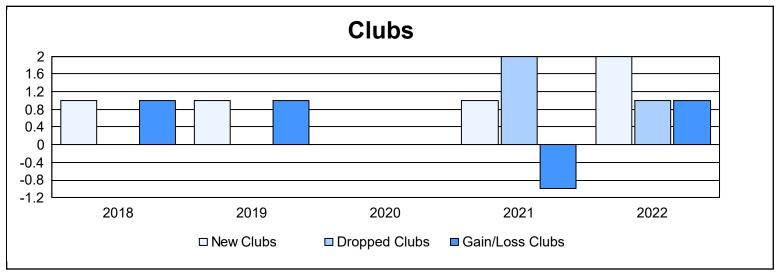
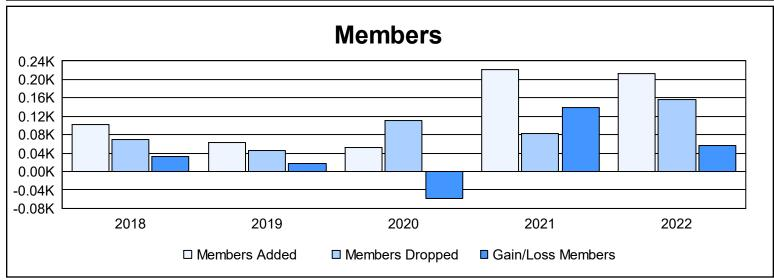
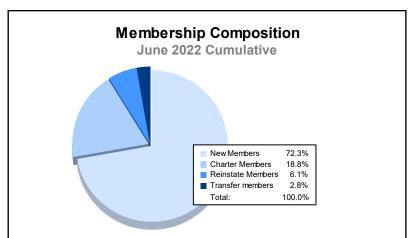
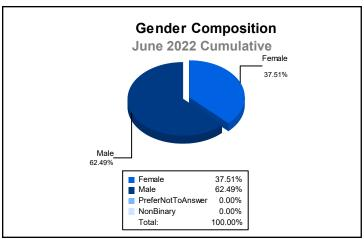
District T 3 As of June 2022 Cumulative

Year	New Clubs	Dropped Clubs	Gain/ Loss Clubs	New Members	Charter Members	Reinstate Members	Transfer Members	Total Member Added	Total Members Dropped	Gain/ Loss Members
2017-2018	1	0	1	67	30	2	3	102	69	33
2018-2019	1	0	1	41	20	3	0	64	46	18
2019-2020	0	0	0	46	0	2	3	51	110	-59
2020-2021	1	2	-1	189	28	2	3	222	82	140
2021-2022	2	1	1	154	40	13	6	213	157	56
Average	1	1	0	99	24	4	3	130	93	38









MBR0065 Page 2 of 2 4/10/2023 8:12:22AM